

Coronavirus Survey Results




Euan's Guide is the disabled access charity.



We have the website www.EuansGuide.com.



This survey helps businesses know what disabled people think about CoronaVirus.



And what improvements businesses can make for disabled visitors.



These results were published in July 2020.



Concerns disabled people have about visiting places ranked in order.



Social distancing 82%



No toilets 72%



Queuing or waiting 59%



How clean the toilet is 56%



Having to share lifts 53%



Opening a door someone else has touched 53%



Concerns disabled people have about visiting places ranked in order.



How clean a place is 52%



If there will be somewhere to sit down 48%



People not wearing masks 48%



If there will be someone to ask for help 38%



Instructions or lack of instructions

37%



The focus on cycling and walking

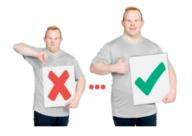


Concerns disabled people have about visiting places ranked in order.





How to get there safely using Public Transport 32% Being able to talk with a mask on 30%

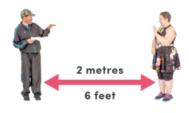




Have hand wash available 84%



An accessible route they can travel on their own 83%



Clear markings so people keep a safe distance 81%




Clean toilets 80%



Touch free doors 78%



Limiting the number of people visiting 74%







Staying a safe distance away while wear a mask

One way routes 68%




Contactless payments 67%



Quiet or priority opening times


67%



Make sure there are enough parking spaces 66%



Shelter or seating when waiting 62%





Limiting the number of people in lifts 60%



Screens at tills and information points 58%



Disabled Access Information 57%




An easy way to request help 56%



Make people wear a mask 53%



Areas for people that need more space 51%





Extra staff to provide assistance 50%



Give you Coronavirus information 50%



Clean accommodation 49%




Order food via contactless e.g. using your phone 48%



Have disposable cups and straws 43%



Staff to stop crowds









Being able to order in advance and pick up 37%



Time between accommodation bookings 32%





Places people are likely to visit. Ranked in order.



Medical or hospital 52%



Outdoor Beach or Walk 36%



Outdoor zoo, theme park or playpark 9%



Outdoor sport such as cycling



Places people are not likely to visit. Ranked in order.



Entertainment at theatre or cinema

-45%



Indoor Museum or Cathedral -39%



Overnight Accommodation -30%



Indoor swimming or spa -28%



Food and Drink - restaurant or cafe -12%





Concerns of people travelling by car



Parking spaces being blocked



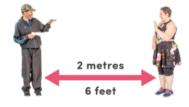
Toilets being closed



Concerns with using public transport







Social distancing



Being told they can not travel



Getting special assistance



How people find information about where to visit. Ranked in order.



On the venue's website 78%



Speaking to the venue 50%



Using Euan's Guide 50%



Searching the internet

45%



Asking family and friends





Activities people want to see continue online. Ranked in order.





Social events with friends and family 48%

Watching movies 38%



Watching theatre online 36%



Working remotely online 34%



Online tours and galleries 34%



Learning remotely online



Activities people want to see continue online. Ranked in order.



Online festivals and talks 30%





In terms of Cornonavirus...

50% of people who took part said that they or someone they live with are on the Government list of 'vulnerable people'.



35% of people who took part said that they or someone they live with are shielding.



Who took part in the survey. Ranked in order.





Disabled people 68%

Family and friends of disabled people 21%



People of retirement age 17%



Unpaid or family carers 13%



Teachers and Health and Social Care Professionals



Paid carers or PAs 4%



Who people are usually out with. Ranked in order.





Family and friends 67%

By themselves

38%

A carer or PA

21%



A club or group



What people use or have experience of. Ranked in order.

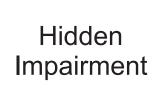


Wheelchair

47%



Walking aid 41%



Hidden impairment 32%



Powerchair

24%

Autism

Autism

21%



Mobility scooter



What people use or have experience of. Ranked in order.

Learning Disability

Learning Disability 20%



Hearing aid or cochlear implant 15%



Sign language

11%

Speech Impairment

Speech impairment

11%



Assistance dog

10%

Dementia

Dementia



What people use or have experience of. Ranked in order.



Long Cane

6%



Symbol cane

5%

PMLD

PMLD

3%



AAC

© All Rights Reserved Euan's Guide 2020.

Euan's Guide is a charity registered in Scotland (SC045492)



Email: hello@euansguide.com



Post: Euan's Guide CodeBase 3 Lady Lawson Street Edinburgh EH3 9DR



Call: 0131 510 5106

Easy Ready symbols by:

